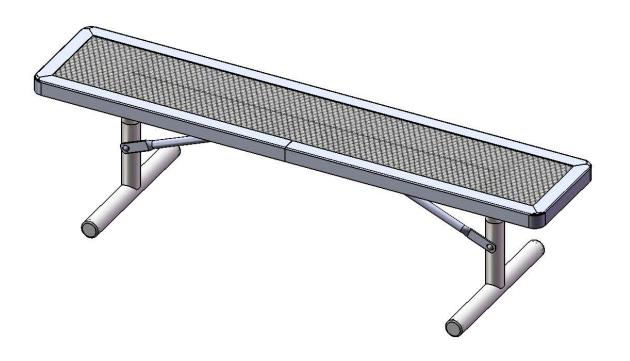
Superior Amenities -

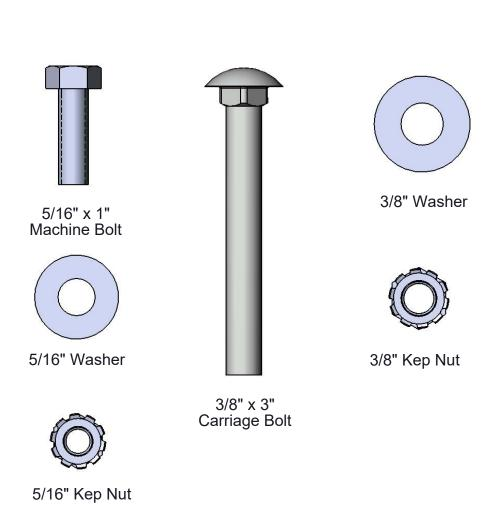


Model # B6PLAYERRCP



1/24/2020 Page 1 of 8

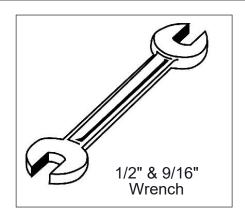
HARDWARE

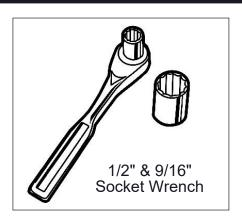


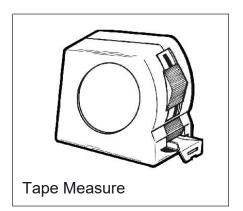


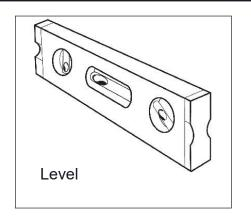
1/24/2020 Page 2 of 8

TOOLS REQUIRED











1/24/2020 Page 3 of 8

PRODUCT SPECIFICATIONS

B6PLAYERRCP PORTABLE BENCH WITHOUT BACK

Seats: Angle frame made with 2" x 2" x 1/8" structural steel angle. 3/4" #9 steel expanded metal. 10 gauge x 1-1/2" flat bar center support and mounting bracket understructure. Electrically MIG welded.

Coating: Oven fused functionalized polyethylene copolymer-based thermoplastic. Fluidized bed coating application with superior mechanical performance, impact resistance and UV-stability.

Frame: 2-3/8" O.D. x 12 gauge pre-galvanized structural steel tubing. Tube ends are pre-galvanized steel capped. Seat mounting points are 7 gauge x 1-1/2" die stamped steel flat bar. Cross braces are 1" O.D. x 16 gauge pre-galvanized structural steel tubing. All electrically MIG welded.

Frame Coating: Electrostatic powder coated application oven cured.

Hardware: All stainless steel hardware fasteners.

Dimensions: 6' bench portable without back. Seats are 15" wide x 72" long. Seat height is 18-7/16". Total depth of seat is 22-3/8".



1/24/2020 Page 4 of 8

COMPONENTS DESCRIPTION Qty. ITEM NO. PartNo 6' long x 15" wide deluxe regal expanded DRC72-S 1 seat 2 P-V942P 942P Vinyl Leg 2 2 P-01-04-0129 26 3/4" Brace 3 33-05-0029 5/16" x 1" Machine Bolt (SS) 6 4 12 33-02-0007 5/16" SS Washer 5 6 33-03-0012 5/16" Kep Nut (SS) 6 7 2 33-06-0058 3/8" x 3" Carriage Bolt (SS) RECREATIONAL PRODUCTS 33-02-0008 3/8" Flat Washer (SS) 2 8

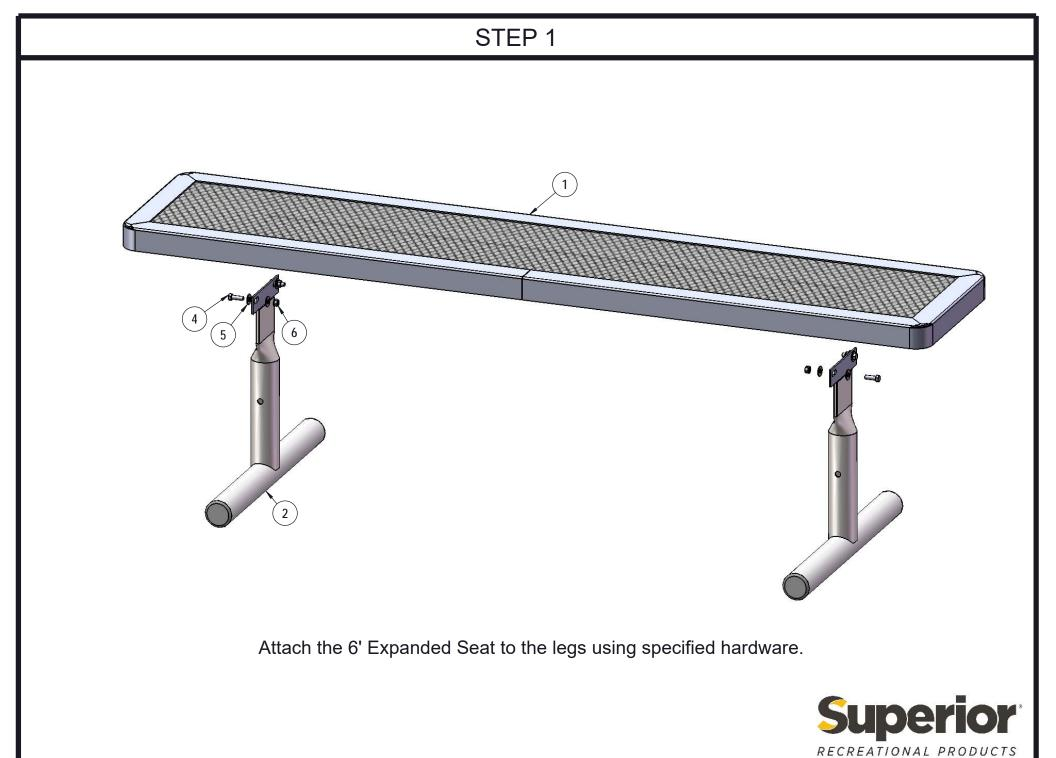
1/24/2020 Page 5 of 8

2

33-03-0013

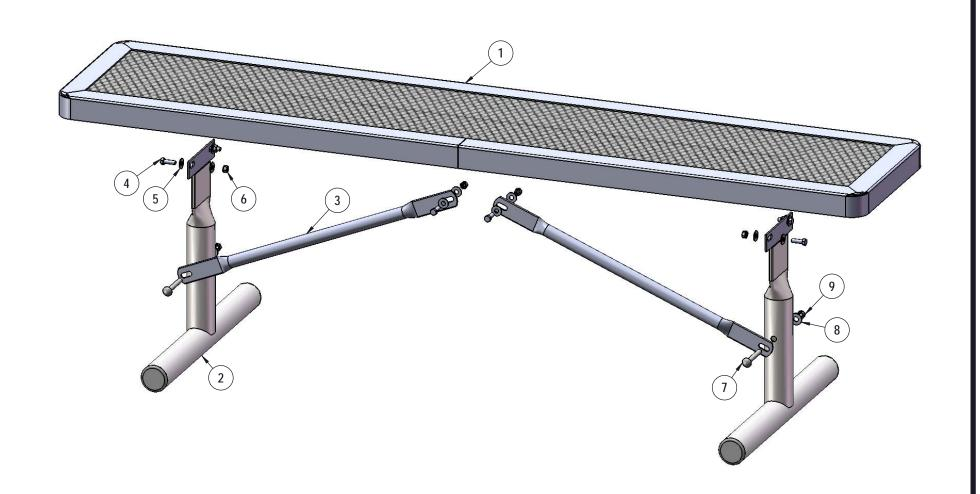
3/8" Kep Nut (SS)

A PAYCORE Company



1/24/2020 Page 6 of 8

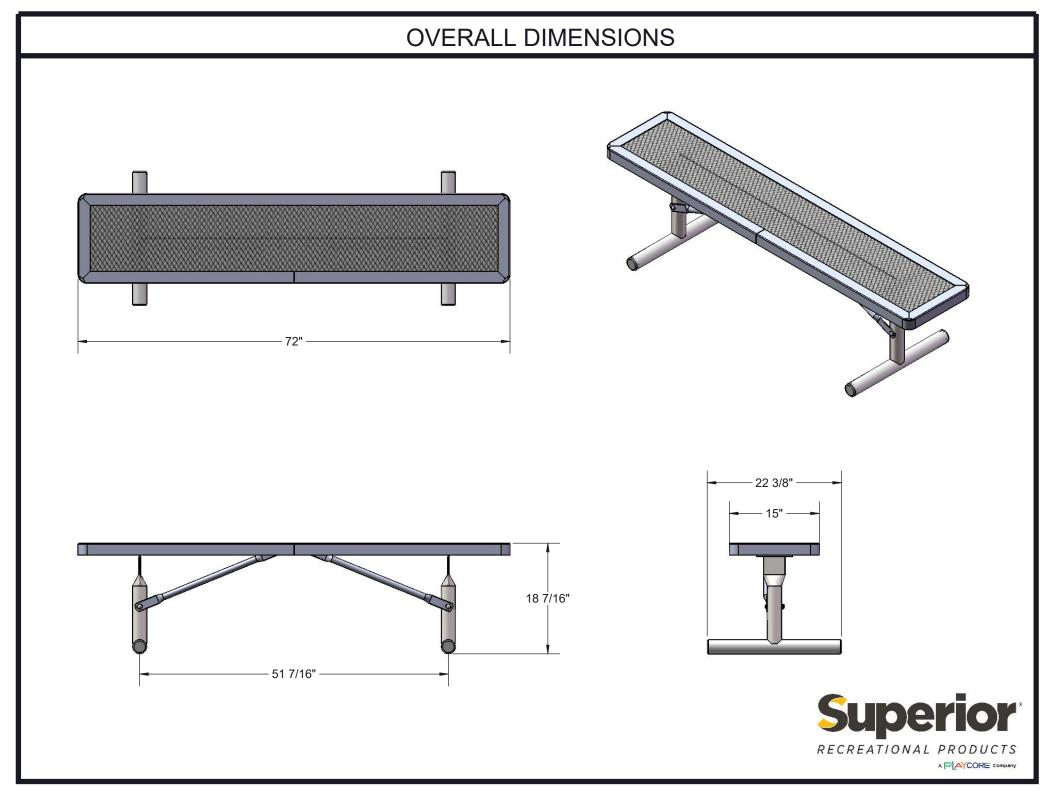
STEP 2



Attach the 29-1/2" Braces to the legs as shown using specified hardware.



1/24/2020 Page 7 of 8



1/24/2020 Page 8 of 8