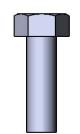


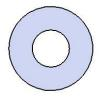
BY SUPERIOR RECREATIONAL PRODUCTS



# HARDWARE



5/16" x 1" Machine Bolt



5/16" Washer



5/16" Kep Nut



### PRODUCT SPECIFICATIONS

#### B6WBINNVS IN GROUND BENCH WITH BACK

Seats & Back: 11 gauge die formed angle frame 1"x1-7/8" with 3" radius corners. Seat and back plates are fabricated from a 12ga plate. Holes are precision punched at 5/8" diameter. 7 gauge x 1-1/2" flat bar center support and mounting bracket understructure. Electrically MIG welded.

Coating: Oven fused functionalized polyethylene copolymer-based thermoplastic. Fluidized bed coating application with superior mechanical performance, impact resistance and UV-stability.

Frame: 2-3/8" O.D. x 12 gauge pre-galvanized structural steel tubing. Seat/back support is bent over a mandrel through the bend radius producing a wrinkle free bend. Tube ends are pre-galvanized steel capped. Seat mounting points are 7 gauge x 1-1/2" die stamped steel flat bar. All electrically MIG welded.

Frame Coating: Electrostatic powder coated application oven cured.

Hardware: All stainless steel hardware fasteners.

Dimensions: 6' bench inground with back. Seats and back 12" wide x 72" long. Seat height is 18", seat back height is 35". Total depth of seat with back is 22-1/4".



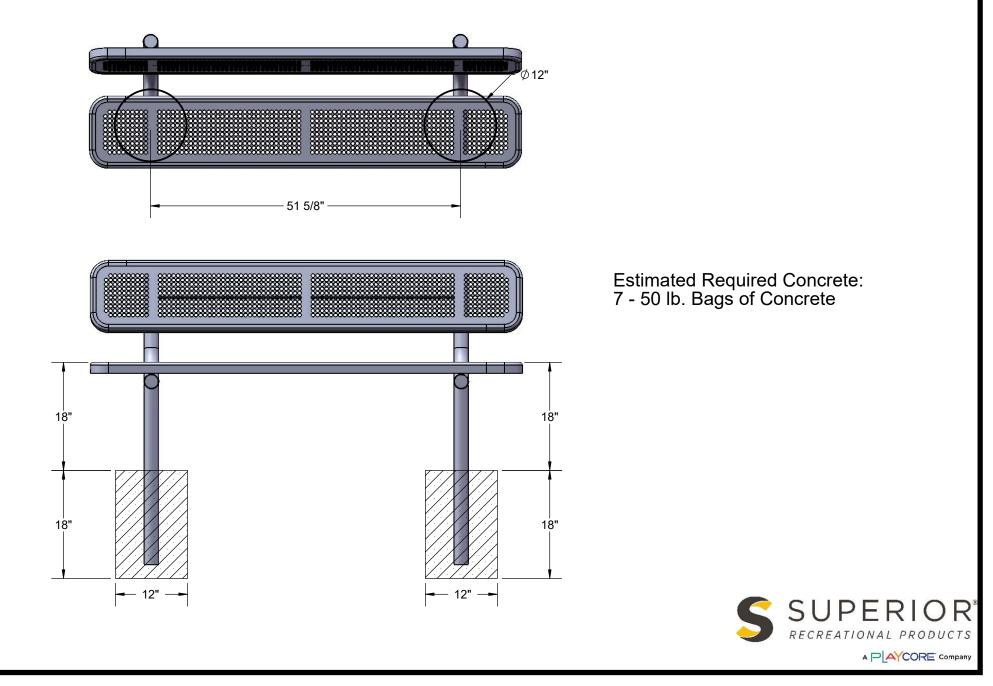
### COMPONENTS

Attach the Punched Seat to the legs using specified hardware.



3/20/2019

# FOOTINGS



## OVERALL DIMENSIONS

