

1/24/2020 Page 1 of 7

HARDWARE



5/16" x 1" Machine Bolt



5/16" Washer

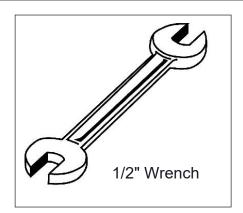


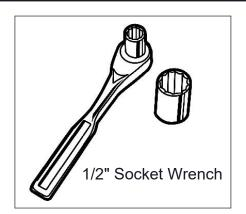
5/16" Kep Nut

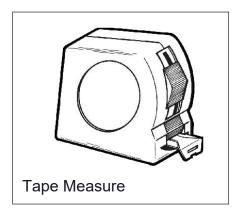


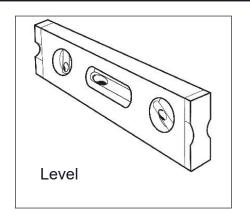
1/24/2020 Page 2 of 7

TOOLS REQUIRED











1/24/2020 Page 3 of 7

PRODUCT SPECIFICATIONS

B8PLAYERRCS INGROUND BENCH WITHOUT BACK

Seats: Angle frame made with 2" x 2" x 1/8" structural steel angle. 3/4" #9 steel expanded metal. 10 gauge x 1-1/2" flat bar center support and mounting bracket understructure. Electrically MIG welded.

Coating: Oven fused functionalized polyethylene copolymer-based thermoplastic. Fluidized bed coating application with superior mechanical performance, impact resistance and UV-stability.

Frame: 2-3/8" O.D. x 12 gauge pre-galvanized structural steel tubing. Tube ends are pre-galvanized steel capped. Seat mounting points are 7 gauge x 1-1/2" die stamped steel flat bar. All electrically MIG welded.

Frame Coating: Electrostatic powder coated application oven cured.

Hardware: All stainless steel hardware fasteners.

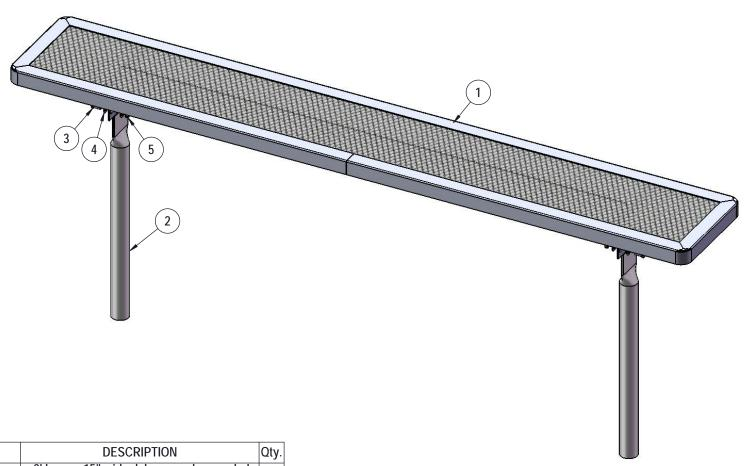
Dimensions: 8' bench inground without back. Seats are 15" wide x 96" long. Seat height is 18" from the ground. Overall height is 32-1/4".



1/24/2020 Page 4 of 7

COMPONENTS

Attach the 8' Expanded Seat to the legs using specified hardware.



 ITEM NO.
 PartNo
 DESCRIPTION
 Qty.

 1
 DRC96-S
 8' long x 15" wide deluxe regal expanded seat
 1

 2
 P-V942S
 942S VINYL LEG
 2

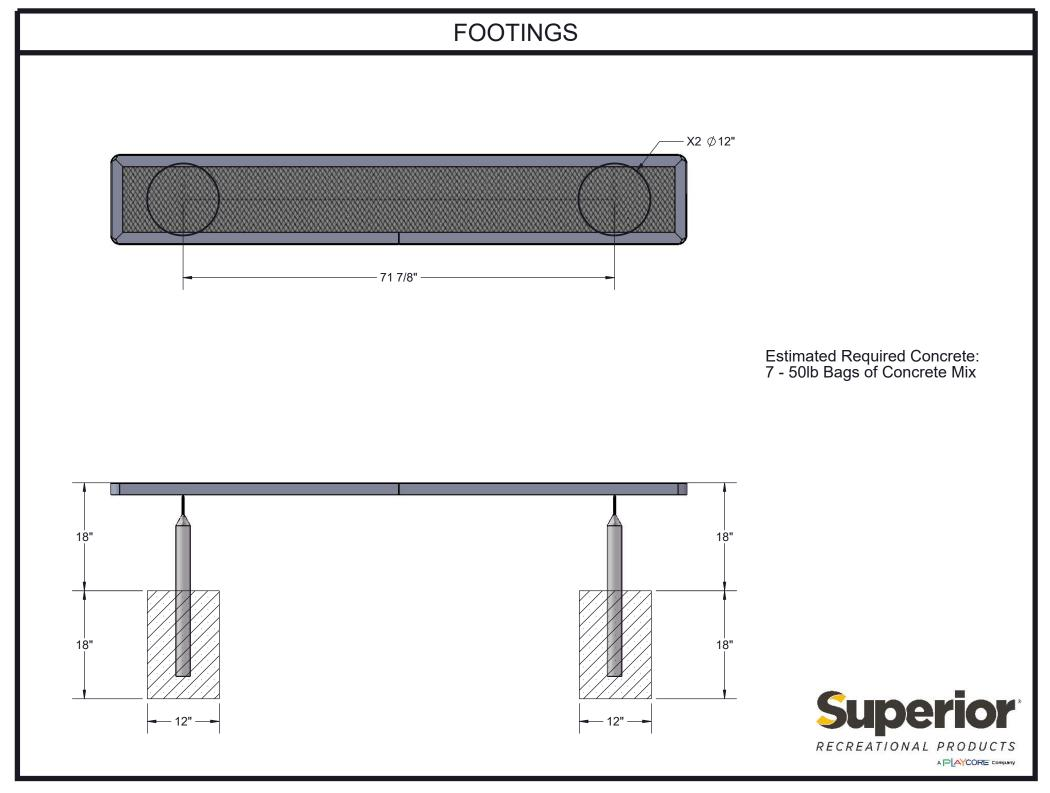
 3
 33-05-0029
 5/16" x 1" Machine Bolt (SS)
 4

 4
 33-02-0007
 5/16" SS Washer
 8

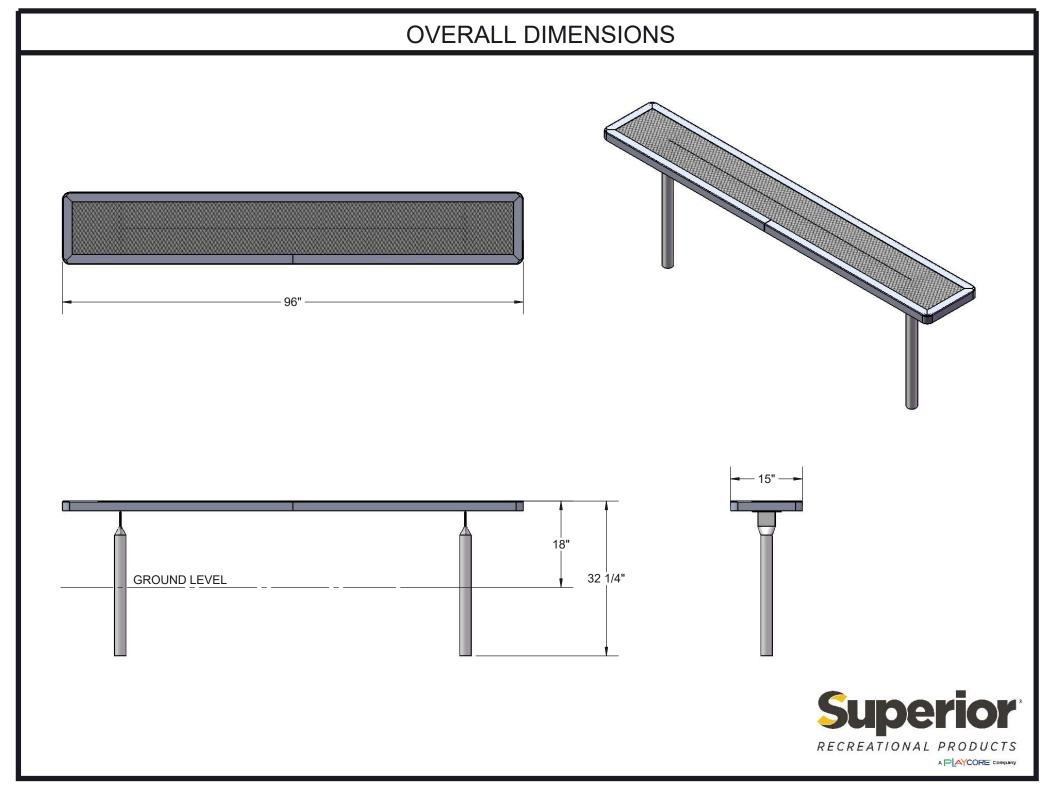
 5
 33-03-0012
 5/16" Kep Nut (SS)
 4



1/24/2020 Page 5 of 7



1/24/2020 Page 6 of 7



1/24/2020 Page 7 of 7