

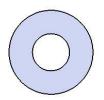
### Model # T4RC-ELEM



# HARDWARE



5/16" x 1" Machine Bolt



5/16" Washer



5/16" Washer



1/13/2020

## **PRODUCT SPECIFICATIONS**

#### T4RC-ELEM PRE-SCHOOL PORTABLE PICNIC TABLE WALK THROUGH DESIGN

Seat & Back: 2" x 2" x 1/8" formed angle frame with 1-1/2" radius corners. 3/4" #9 steel expanded metal. 7 gauge x 1-1/2" flat bar center support and mounting bracket understructure. Electrically MIG welded.

Coating: Oven fused functionalized polyethylene copolymer-based thermoplastic. Fluidized bed coating application with superior mechanical performance, impact resistance and UV-stability.

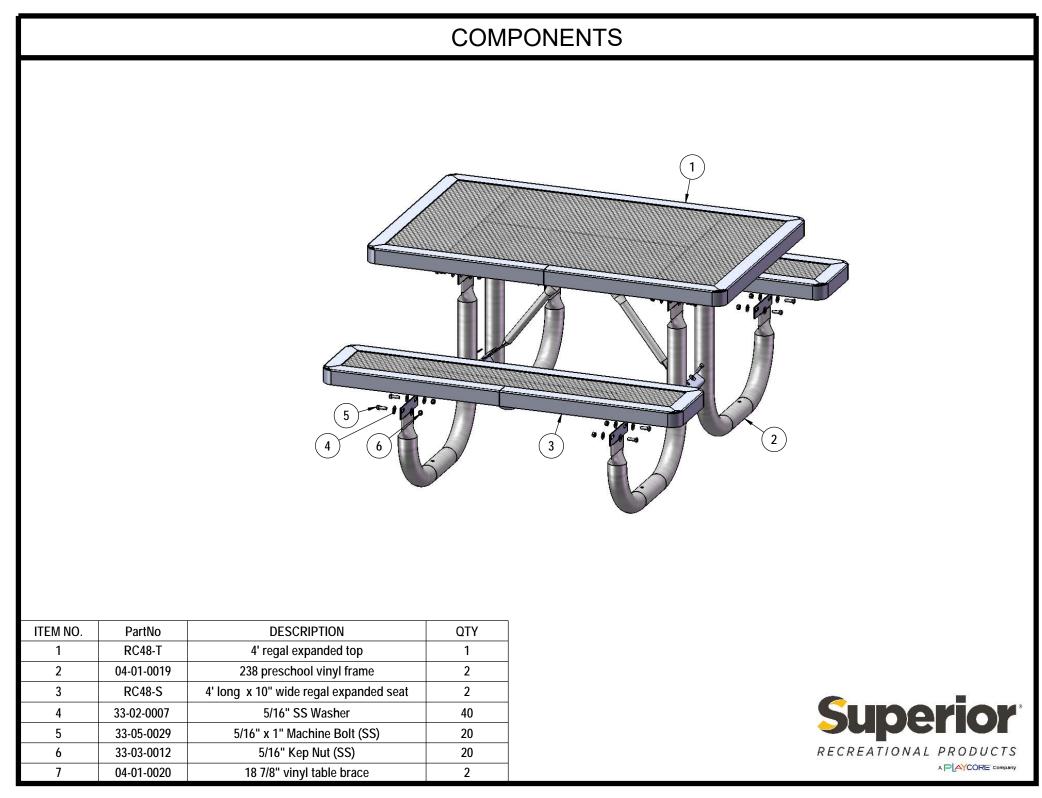
Frame: 2-3/8" O.D. x 12 gauge pre-galvanized structural steel tubing. Cross braces 1" O.D. x 16 gauge pre-galvanized structural steel tubing. Brace attachment points 1-1/2"x1-1/2"x3/16" steel angle. Seat and top mounting points 7 gauge x 1-1/2" die stamped steel flat bar. Legs are bent over a mandrel through the bend radius producing a wrinkle free bend. Holes are predrilled in legs for optional surface mounting. All electrically MIG welded.

Frame Coating: Electrostatic powder coated application oven cured.

Hardware: All stainless steel hardware fasteners.

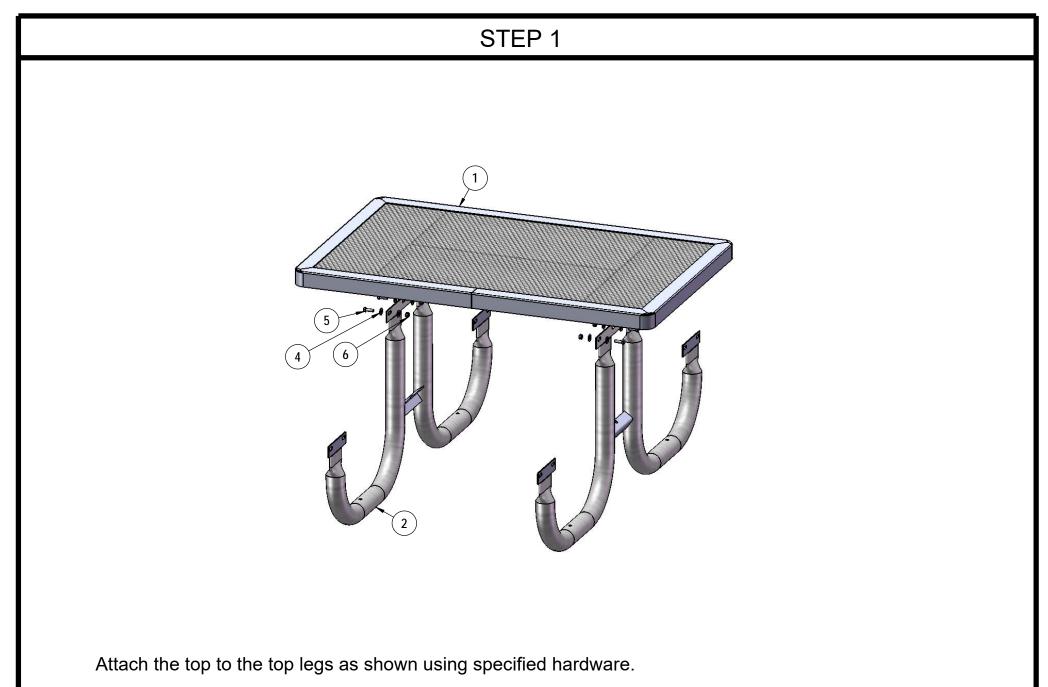
Dimensions: 4' pre-school portable pincinc table walk-through design. Top is 30" wide x 48" long x 24-13/16" high. Seat is 10" wide x 48" long x 13-13/16" high. Outisde to outside dimensions are 61-1/8" x 48".



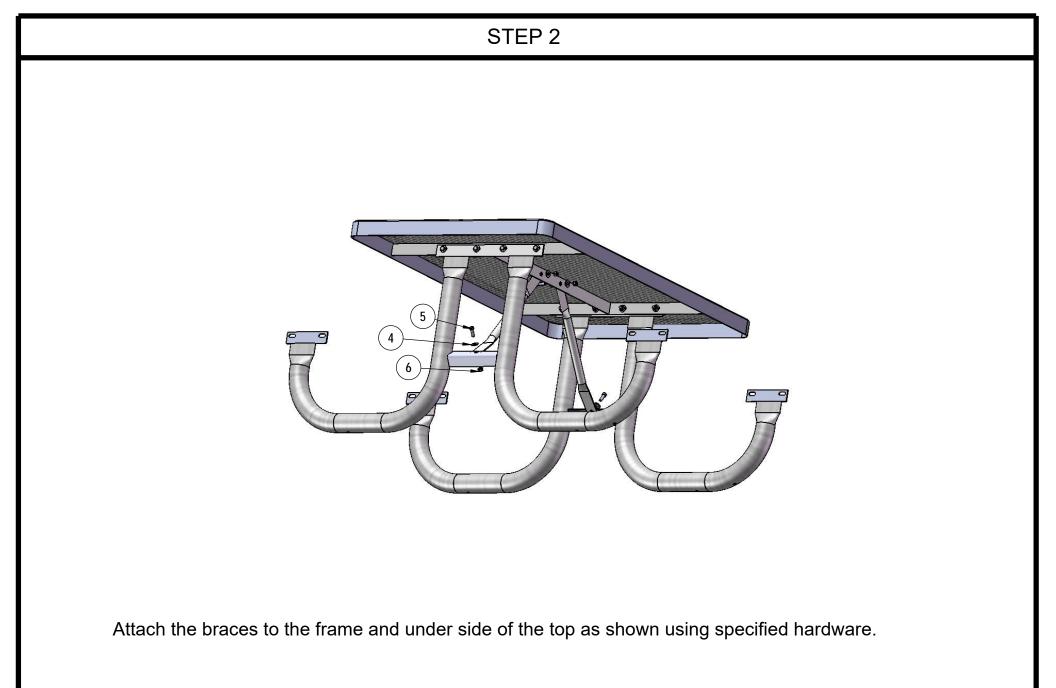


1/13/2020

Page 4 of 8













# OVERALL DIMENSIONS

